



Galleys That Please: Adventurer 80RB

This self-contained and fully-featured model has every thing you need and then some! The L-shaped, radius designed galley gives you more counter space and room making the 80RB feel like a much larger camper.





Queen and King Suites: Adventurer 901SB

Every model comes with thoughtful comfort in the details. Enjoy vast views from your bedside, convenient storage, and restful sleep with the double density foam with designer cover.

The leader in comfort and craftsmanship, since 1969.

SOLAR POWER OPTION

Green, off-grid power, keeping your batteries charged while on the road.

COMFORT STEP BUMPER

An Adventurer Manufacturing Exclusive, powder coated for non-skid camper entry.

110V POWER

The Cummins/Onan 2500W optional generator provides 110v electrical power at the touch of a button.

HAPPIJAC PULL OUT STORAGE TRAY

Lightweight metal ball bearings provide quick access to slide out tray storage.

ROOF RACK STORAGE

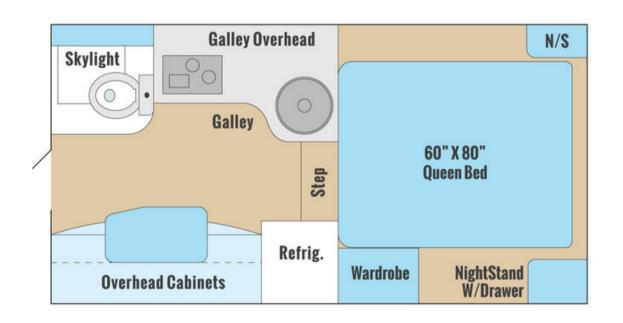
Additional storage when for kayaks, canoes, skis or any other equipment needed for outdoor recreation.

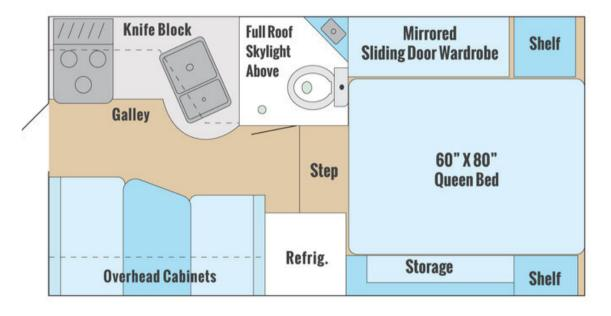
OMNI DIRECTIONAL ANTENNA

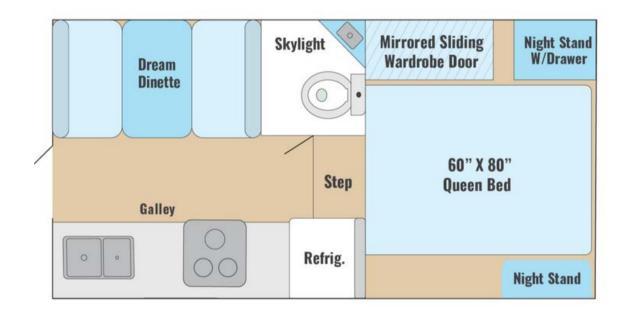
The WINEGARD Air 360 Plus HD domed antenna provides reliable hands-free TV and radio reception.



Adventurer's non-slide floorplans:







Adventurer 80RB

Designed for today's most popular light-duty full-size super short (5.5'), short (6', 6.5', 6.75') and long-bed (8') trucks. Lightweight, affordable, a truck camper with a far forward COG, and an Adventurer exclusive 72" roll-over sofa that makes into an additional 40" x 72" bed.

Adventurer 86FB

The Face-to-Face Dream Dinette® along with the rear galley makes this 8'11" camper feel like it has the room of a slide-out. Fitting 6 ft and larger short-bed and longbed trucks, the 86FB is a paragon of comfort and convenience.

Adventurer 901SB

The 901SB fits 6ft and larger short-bed and all 8' long-bed trucks and incorporates the largest wet bath in the industry. It also has the largest counter space in a non-slide truck camper. Our product design and engineering philosophy is "if you are not moving forward you're going backward."

Weights + Measurements:

Non-Slide Floor Plan Specs	80RB	86FB	901SB
Sleeping Capacity	4	4	4 / 5*
Floor Length	8'4"	8'11"	9'5"
Exterior Width	90"	96"	96"
Exterior Overall Length (nose to rear ladder)	15'10"	16'5"	17'
Exterior Height (floor to top of A/C)	92"	106"	106"
Interior Height	78"	78"	78"
Dinette Size	42" X 68"	40" X 72"	40" X 72"
Fresh Water Capacity (gallons/litres)	15 / 57	42 / 159	42 / 159
Grey Water Capacity (gallons/litres)	6 / 23	30 / 113	28 / 106
Black Water Capacity (gallons/litres)	6 / 23	30 / 113	28 / 106
Hot Water Capacity (gallons)	4	4	6
Refrigerator Size	3.5 cu ft	7 cu ft	7 cu ft
Dry Weight (lbs/kilograms)	1806 / 819.19	2700 / 1224.7	3015 / 1367.58
COG (Center of Gravity)	30.5"	39.5"	37.5"



Our transparency promise:

Adventurer takes great care in providing accurate truck camper weights and measurements information on it's units by weighing each camper individually. Please check the wardrobe or closet for an accurate unit dry weight with factory installed options, recorded at time of manufacture.

Adventurer's slide out floorplan:



Adventurer 910DB

The Adventurer 910DB is a dry bath truck camper that fits long-bed (8') trucks only. The optional 26"x76" power bunk is a great feature for families or friends that come along for the adventure. The full wall slideout includes a large U-Shaped dinette lounge, that can become another 48'x72" bed.

Weights + Measurements:

Non-Slide Floor Plan Specs	80RB	
Sleeping Capacity	4 / 5 *	
Floor Length	10'2"	
Exterior Width	96"	
Exterior Overall Length (nose to rear ladder)	18'1"	
Exterior Height (floor to top of A/C)	106"	
Interior Height	78"	
Dinette Size	48" X 72"	
Fresh Water Capacity (gallons/litres)	44 / 167	
Grey Water Capacity (gallons/litres)	31 / 117	
Black Water Capacity (gallons/litres)	31 / 117	
Hot Water Capacity (gallons)	6	
Refrigerator Size	7 cu ft	
Dry Weight (lbs/kilograms)	3488 / 1582	
COG (Center of Gravity)	52.5"	

Adventurer exclusive features:

3-Year Structural Warranty
Superior TCC® Construction
Nylon Front Loading Guides
26" Friction Hinge Entry Doors
*Comfort Step Bumpers
*7 cu ft Double Door Dometic Fridge
Soft Closing Drawer Guides



^{*}Available on select models.

Optional features for an optimal experience.

Roof Rack System (N/A 80RB)	Roof Vent Covers (Maxxair Covers)	
19" & 28" LCD 12v TV	Jack Brackets-Swing Out Dually - (Req for dually trucks)	
Air Conditioner Low Profile (10K HE High Efficiency)	Microwave Oven	
Awning Patio Box – 8' & 10' (select models)	New Gen - Happijac Electric Jacks – w/Wireless Remote	
Awning – Rear 12V Elect Awning w/LED lights	Power Bunk - Electric bunk (910DB, 901SB)	
Comfort Step® Bumper (select models)	Solar Panel – Go Power - 100 Watt w/Controller	
Generator Ready (N/A 80RB)	Solar Panel – Go Power - Additional (can add 2-3 total)	
Generator-Onan 2500W LP (N/A 80RB)	Stereo-AM/FM/CD/DVD/Bluetooth/HDMI/APP controllab	
Scissor Step (80RB, 86FB)		

Comprehensive standard features.

Large folding entry assist handle

LED interior and exterior lighting

New generation HappiJac 4220 manual jacks

Night shades for all windows (code adherent galley mini blind)

One-piece seamless TPO (Thermal Poly Olefin) insulated roof with 12-year manufacturer warranty

Outside shower

Rear roof ladder - Phat® Ladder

Residential style cabinet hardware

Sealed three-burner cooktop w/oven (N/A 80RB)

Shurflo quiet revolution water pump

Simulated leather ceiling for elegance and ease of cleaning

Sink cover cutting board (select models)

Systems control center

Thermal pane windows

High gloss gel-coat fiberglass exterior

Double density foam mattress w/designer cover

12V battery disconnect switch

45-amp electronic power converter + smart charger

Automatic changeover LPG regulator (dual tank models)

All wood, full extension drawers with soft-close ball bearings

Black tank flush system (N/A 80RB)

Custom keyed deadbolt entry lock

Detachable 30-amp 110V power cord

Legless, convertible Dream Dinette (select models)

Emergency cabover egress

Expandable shower curtain rod (910DB dry bath model)

Exterior sewer hose carrier

Fire Extinguisher, LPG, Carbon Monoxide and Smoke Detectors

Galley exhaust fan

Go Power® Solar pre-wire for up to 300W of solar

Hardwood cabinet doors and face frames

Moon roof (N/A 80RB)





Raising the bar with every build.

Best-in-class framing.

Aircraft quality welded aluminum framing with lumber core insert for superior strength and structural integrity. Adventurer frames and adds gussets around all windows, entry and baggage doors (901 SB, 910 DB models).

Rock solid tie-downs.

Adventurer believes that tie-downs are a critical construction area. That is why we use galvanized tie-down brackets bolted through our TCC laminated wing, through angle aluminum with large carriage bolts and body washers giving our owners the tight tie-down attachments.

Insulation and support.

Adventurer exclusively uses "closed cell" block foam insulation which provides more R-Value per inch than standard foam board. Pair that with custom aluminum extrusions, each side wall is adhered, clamped and lag screwed together, creating a solid, fully supported camper.

Connect with our team.

Adventurer is a proud member of the Adventurer Manufacturing family of brands, with dealership locations throughout the United States and Canada.

Reach out to our sales staff by visiting us at: adventurercampers.com/contact-us

+1 (509) 895-7064

3303 W Washington Ave Yakima, WA 98903

